



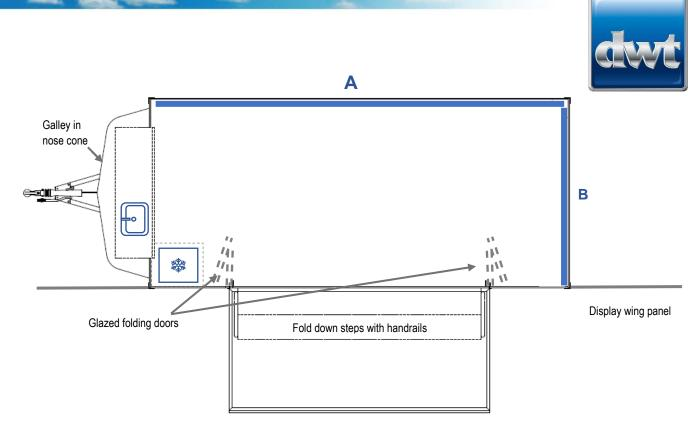
- Full width welcoming entrance
- Lockable glazed doors which fold in
- Lift up canopy with headboard
- Display panels (wings) to each end
- Additional front panels for branding
- Drop down access steps with handrails
- 2 x 6m flag poles rotating arms optional





Open Plan Interior:

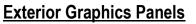
- Versatile interior for product display or seating contact Nikki for details of our furniture to hire
- Galley with sink and fridge to front
- 2 Graphics panels for branding
- Vinyl flooring throughout
- Adjustable spot track lighting
- 240V electrics (16 amp blue ceeform, single phase supply required)



Interior Graphics Panels

A – 4520mm wide x 1220mm high

B – 1875mm wide x 1220mm high



Z – 2960mm wide x 545mm high

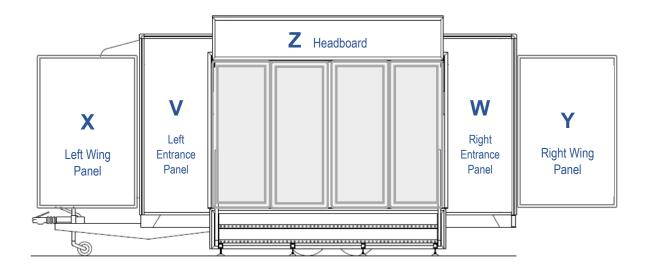
V & W – 830mm wide x 2230mm high

X & Y – 1140mm wide x 1960mm high

Trailer Dimensions

Max fully oper	1 : 7.4m x 3.6m
No wings :	6.3m x 3.6m
Internal floor :	4.8m x 2.15m

E & OE



DO NOT SCALE - Please note all dimensions shown are nominal and therefore may be subject to change.